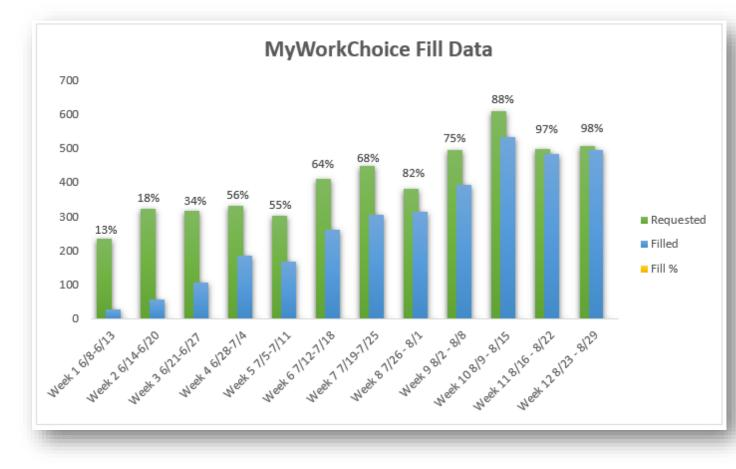
GE Appliances – Roper Corp. 90 Day Summary September 2021



We make flexibility work.

### 90 Day Fill Rate Overview



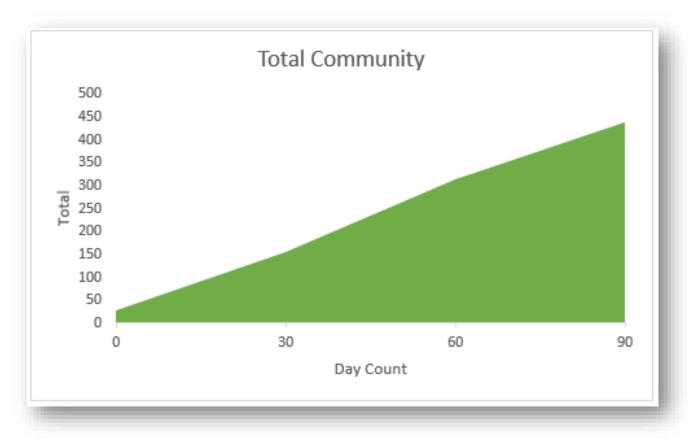
Date	Requested	Filled	Fill Percentage
6/8 - 6/13	235	30	13%
6/14 - 6/20	325	59	18%
6/21 – 6/27	318	109	34%
6/28 – 7/4	333	186	56%
7/5 – 7/11	304	168	55%
7/12 – 7/18	412	263	64%
7/19 – 7/25	450	305	68%
7/26 – 8/1	382	315	82%
8/2 - 8/8	497	395	75%
8/9 – 8/15	609	534	88%
8/16 - 8/22	499	486	97%
8/23 – 8/29	508	497	<mark>98%</mark>



# Building a Community

MyWorkChoice Flexible Model has sparked an interest in LaFayette, GA

- **30** days in... **155** Community Members\*
- 60 days in... 315 Community Members\*
- **90** days in... **440** Community Members\*



\*An employee who has worked a shift in the past 30 days.



## Re-engaging the Workforce

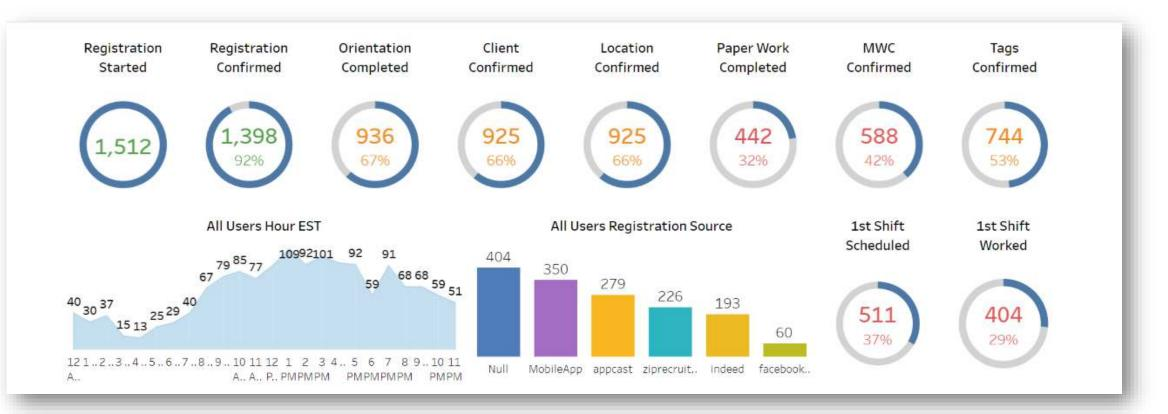
MyWorkChoice Flexible Model has re-engaged the old workforce...

- **30 days** in... **102** prior employees expressed interest in returning
- **60 days** in... **215** prior employees expressed interest in returning
- **90 days** in... **283** prior employees expressed interest in returning



# **Recruiting and Onboarding**

#### 90 Day Snapshot of the MyWorkChoice Recruiting Pipeline



MyWorkChoice's advertising efforts have generated over 1500 applications in under 90 days and will continue to fill future orders.



# thank you



We make flexibility work.